

STATE OIL FUND OF THE REPUBLIC OF AZERBAIJAN

INVESTMENT RESULTS FOR THE 9 MONTHS OF 2017

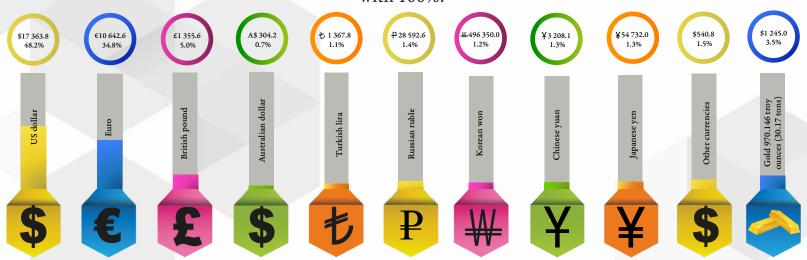
MONTHLY CHANGE IN SOFAZ'S CURRENCY ASSETS IN 2017 (USD)





SOFAZ'S PORTFOLIO BREAKDOWN BY FOREIGN CURRENCIES (AS OF 30.09.2017/MLN.)

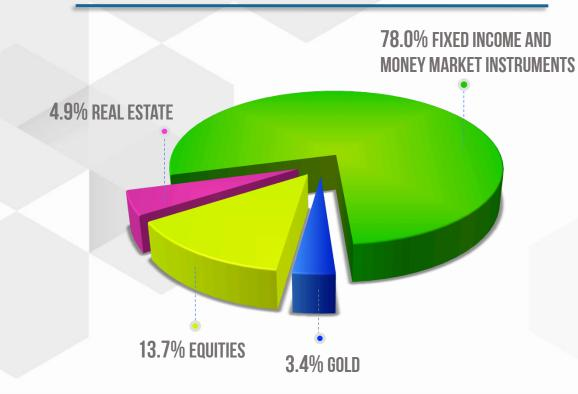
Total investment portfolio: \$36 019.3 (100%) with 100%:



Total Azerbaijan manat: \$ 0.7 (0.0%) Total assets: \$ 36 020.0 (100%)

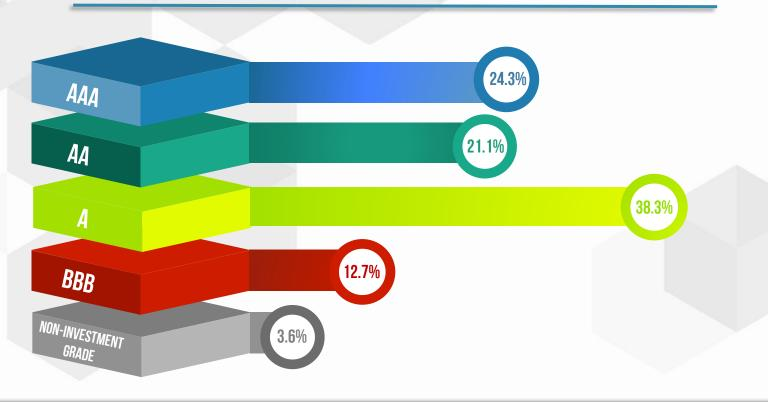


SOFAZ'S PORTFOLIO BREAKDOWN BY ASSET CLASS (AS OF 30.09.2017)



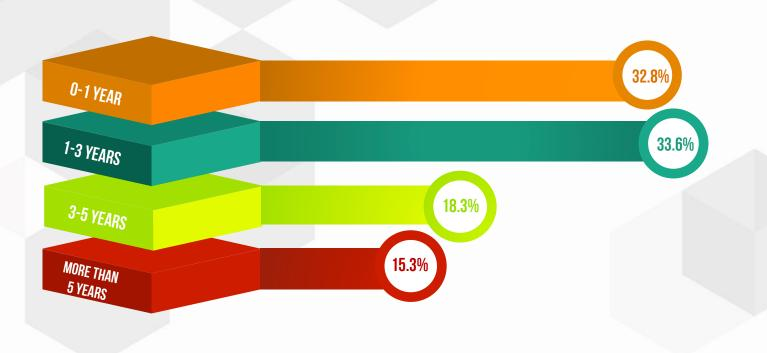


CLASSIFICATION OF FIXED INCOME AND MONEY MARKET INSTRUMENTS PORTFOLIO BY CREDIT RATING (AS OF 30.09.2017)





FIXED INCOME AND MONEY MARKET INSTRUMENTS PORTFOLIO BY MATURITY (AS OF 30.09.2017)



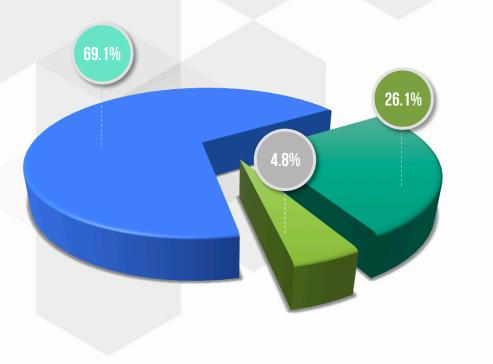


SOFAZ'S INVESTMENT PORTFOLIO BREAKDOWN BY GEOGRAPHIC REGIONS (AS OF 30.09.2017)





SOFAZ'S INVESTMENT PORTFOLIO BREAKDOWN BY THE LEVEL OF DEVELOPMENT OF THE COUNTRIES (AS OF 30.09.2017)



- O Developed countries
- **©** Emerging countries
- International financial organizations