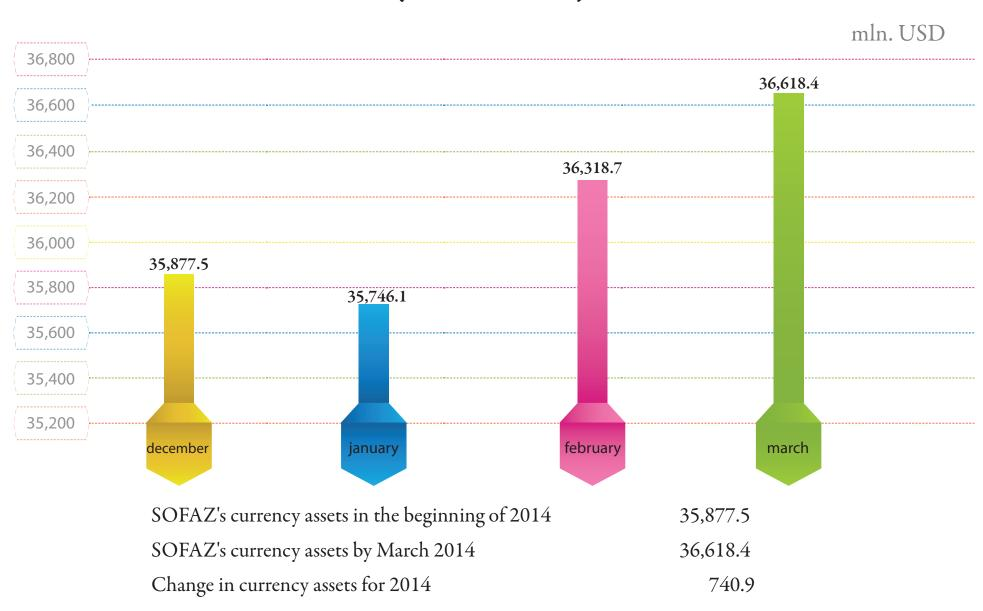


#### STATE OIL FUND OF THE REPUBLIC OF AZERBAIJAN

# Investment results for the first quarter of 2014

# Monthly change in SOFAZ's currency assets in 2014 (mln. USD)



#### SOFAZ's portfolio breakdown by foreign currencies (as of 31.03.14/mln.)

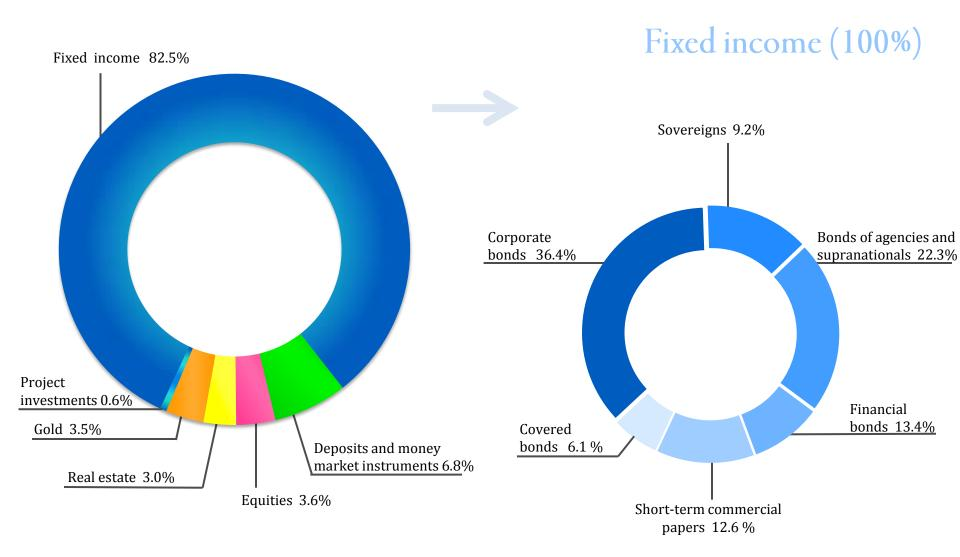
Total investment portfolio: \$36,343.9 (99.3%) with 100%:




Total Azerbaijan manat: \$ 274.5 (0,7%)

Total assets: \$ 36,618.4 (100%)


# SOFAZ's portfolio breakdown by asset class (as of 31.03.14)



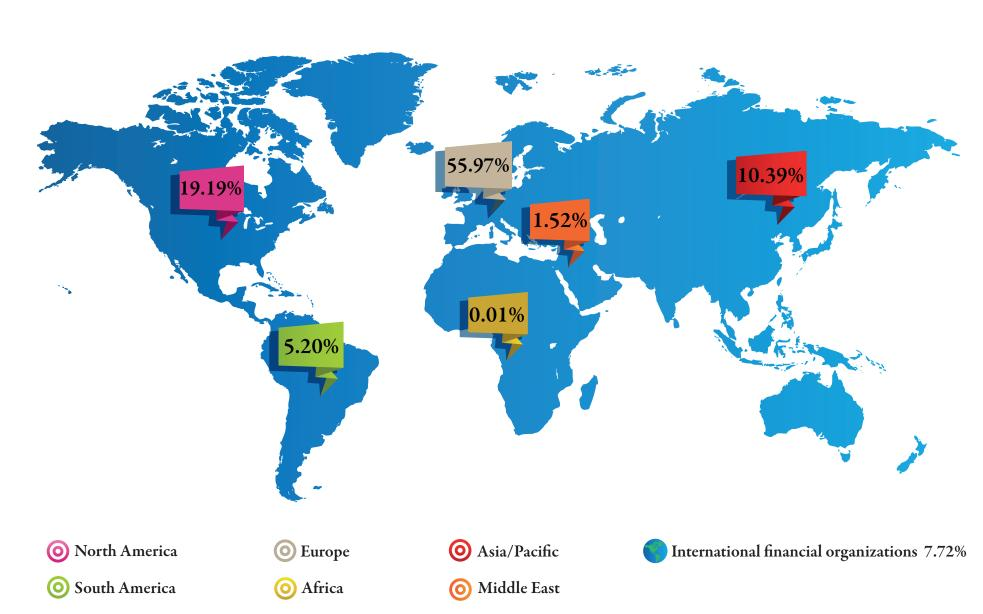
# Classification of the bonds in SOFAZ's investment portfolio by their credit ratings (as of 31.03.14)



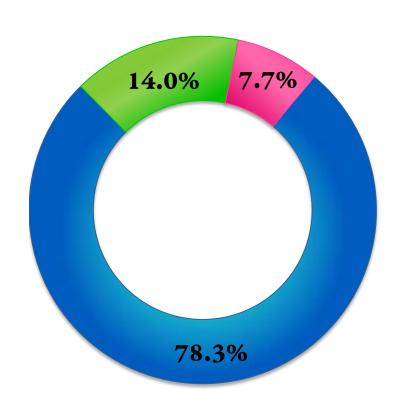
#### SOFAZ's investment portfolio breakdown by maturities (as of 31.03.14)



#### SOFAZ's investment portfolio breakdown by geographic regions (as of 31.03.14)



#### SOFAZ's investment portfolio breakdown by the level of development of the countries (as of 31.03.14)



- Developed countries
- © Emerging countries

International financial organizations