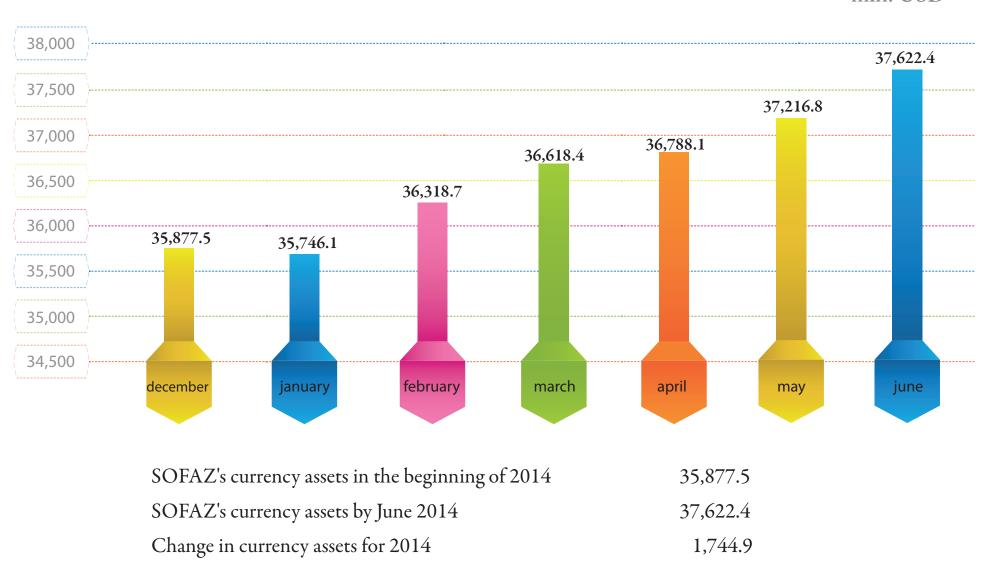


STATE OIL FUND OF THE REPUBLIC OF AZERBAIJAN

Investment results for the first 6 months of 2014


Monthly change in SOFAZ's currency assets in 2014 (mln. USD)

mln. USD



SOFAZ's portfolio breakdown by foreign currencies (as of 30.06.14/mln.)

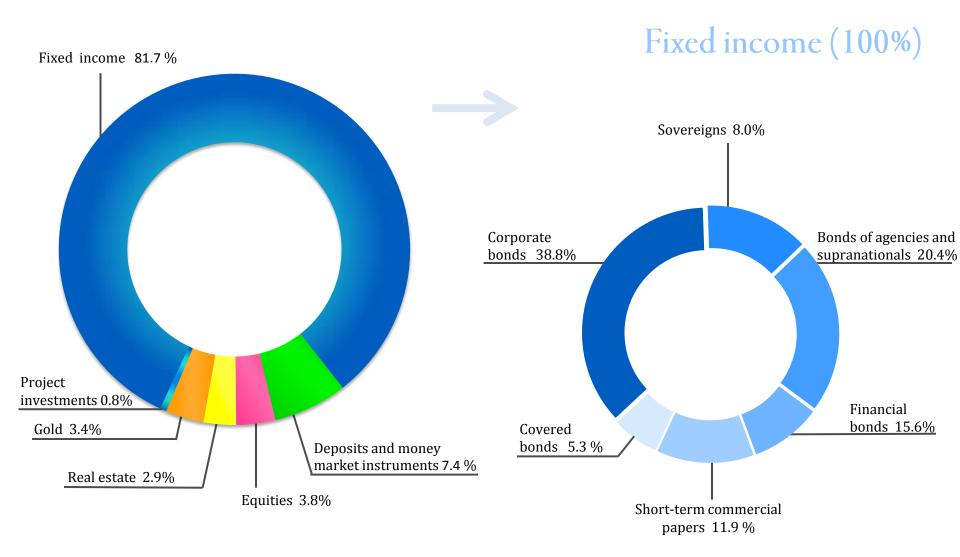
Total investment portfolio: \$37,550.2 (99.8%) with 100%:




Total Azerbaijan manat: \$ 72.2 (0,2%)

Total assets: \$ 37,622.4 (100%)


SOFAZ's portfolio breakdown by asset class (as of 30.06.14)



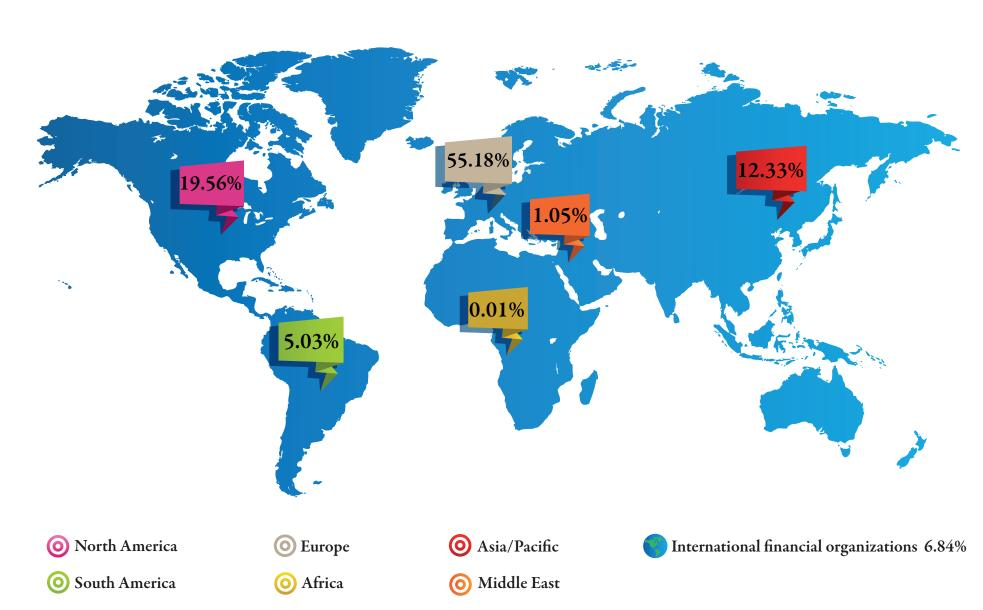
Classification of the bonds in SOFAZ's investment portfolio by their credit ratings (as of 30.06.14)



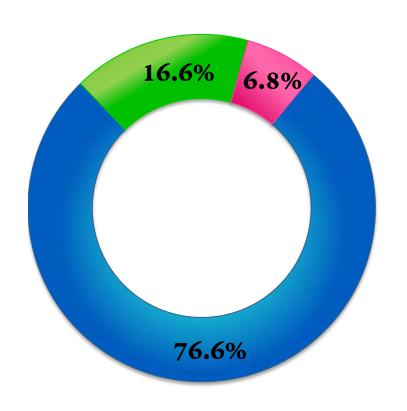
SOFAZ's investment portfolio breakdown by maturities (as of 30.06.14)



SOFAZ's investment portfolio breakdown by geographic regions (as of 30.06.14)



SOFAZ's investment portfolio breakdown by the level of development of the countries (as of 30.06.14)



- Developed countries
- Emerging countries

International financial organizations