

9 month of 2010

Monthly dynamics of change in SOFAZ currency assets in 2010



mln. USD

SOFAZ's currency assets in the beginning of 2010

14,900.36

SOFAZ's currency assets by September of 2010

21,720.82

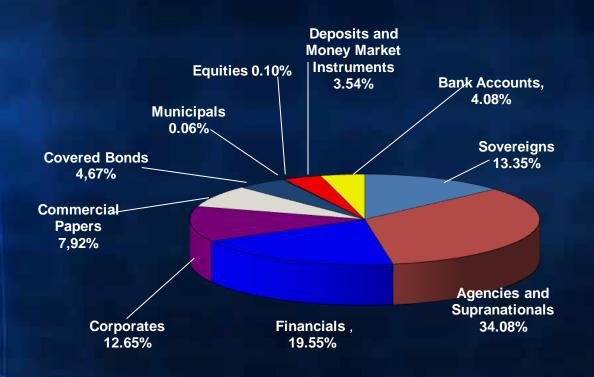
Change in currency assets for 2010

6,820.46

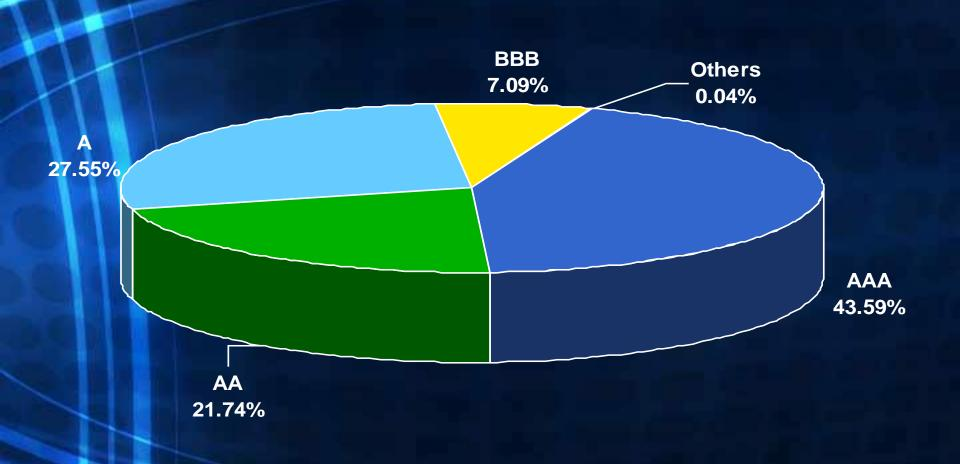
SOFAZ's Portfolio Breakdown by foreign currencies (by 30.09.2010)

Currencies		mln.	%
TOTAL INVESTMENT PORTFOLIO:	\$	21,681.14	99.82%
with			100%
USD	\$	12,054.12	55.60%
EURO	€	6,342.50	39.78%
GBP	£	632.93	4.62%
TOTAL AZERBAIJAN MANAT		\$ 39.68	0.18%
TOTAL ASSETS:	\$ 21,720.82		100%

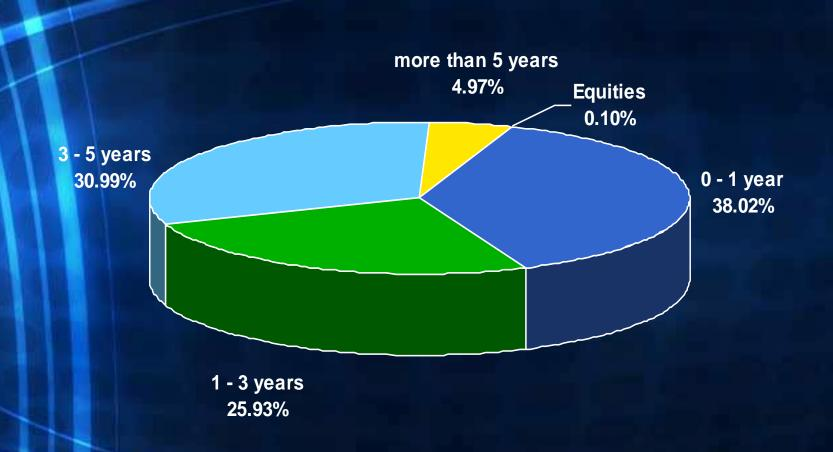
SOFAZ's Portfolio Breakdown by Asset Class (By 30.09.2010)



Classification of the bonds in SOFAZ's Portfolio by their credit ratings (by 30.09.2010)



SOFAZ's portfolio breakdown by maturities (by 30.09.2010)



SOFAZ's Portfolio Breakdown by Geographic Regions (by 30.09.2010)

